


MONTHLY MEMBERSHIP PROGRESS REPORT

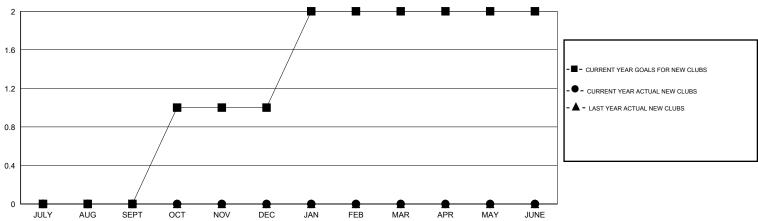
District 9 SE

Results as of: 10/31/2015

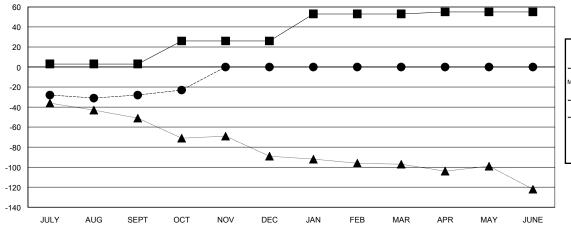


		Clubs					Members		
RESULTS FOR 2015-2016				RESULTS FOR 2015-2016					
QUARTER	NEW CLUB GOAL	NEW CLUBS	DROPPED CLUBS	NET GAIN/LOSS	QUARTER	NEW MEMBER GOAL	CHARTER AND NEW MEMBERS ADDED	DROPPED MEMBERS	NET GAIN/LOSS
JULY/AUG/SEPT	0	0	0	0	JULY/AUG/SEPT	3	16	44	-28
OCT/NOV/DEC	1	0	0	0	OCT/NOV/DEC	23	8	3	5
JAN/FEB/MAR	1	0	0	0	JAN/FEB/MAR	27	0	0	0
APR/MAY/JUNE	0	0	0	0	APR/MAY/JUNE	2	0	0	0

GOALS AND ACTUAL NEW CLUBS CUMULATIVE







-■-	CURRENT YEAR GOALS FOR NEW
мемв	ERS

- CURRENT YEAR ACTUAL MEMBERS
- LAST YEAR ACTUAL MEMBERS

DROPPED CLUBS: 0	
DROPPED MEMBERS	
DECEASED	8
CLUB CANCELLED	0
OTHER	39
TOTAL	47

11 CLUBS OF 49 ADDED 1 OR MORE	GENDER DISTRIBUTION			
NEW MEMBERS	MALE FEMALE	881 (74.41%) 303 (25.59%)		

CHOK HERE FOR HEALTH		
CLICK HERE FOR HEALTH	FAMILY UNIT MEMBERS	242
ASSESSMENT DATA	HEAD OF HOUSEHOLD	120
	NON-HEAD OF HOUSEHOLD	122